Our Next Assignment:

WHERE AMERICANS STAND ON PUBLIC K-12 EDUCATION





Our Next Assignment: WHERE AMERICANS STAND ON PUBLIC K-12 EDUCATION

A Review of Recent Opinion Research

A report from Public Agenda by Rebecca Silliman and David Schleifer

Support for this project was provided by the William and Flora Hewlett Foundation

October 2018

Available online at: www.publicagenda. org/pages/our-next-assignment-where-americans-stand-on-public-k12-education

Copy editing by Lisa Ferraro Parmelee

Copyright © 2018 Public Agenda

This work is licensed under the Creative Commons Attribution-NonCommercial-ShareAlike 4.0 International Unported license. To view a copy of this license, visit https://creativecommons.org/licenses/by-nc-sa/4.0/ or send a letter to Creative Commons at 171 Second Street, Suite 300, San Francisco, CA 94105, USA

Our Next Assignment:

WHERE AMERICANS STAND ON PUBLIC K-12 EDUCATION

Introduction
Findings in Brief
Methodology in Brief
1) What is the purpose of public K–12 education?6
2) What should students learn in public K–12 education?
Academic preparation
Interpersonal skills
Citizenship and life skills
Workforce preparation
3) What do employers say about employees, the workforce and public K–12 education?
4) How do people think public schools measure up?21
Public vs. private schools
Citizenship, college readiness and workforce preparation
Interpersonal29
5) What are the challenges that public K-12 education faces today?
6) What roles should government and employers play in improving K-12 education?
Governments' responsibility33
Parents' responsibility
Employers' responsibility
Implications and Recommendations for Communications, Research and Engagement
Bibliography
About Public Agenda
About the William and Flora Hewlett Foundation



INTRODUCTION

The landscape of K–12 education in the United States has shifted substantially in the last 10 years. These shifts, often marked by significant controversy, have been driven in part by federal legislation, including the Race to the Top initiative signed in 2009, the Common Core State Standards released in 2010 and the Every Student Succeeds Act (ESSA) signed in 2015.

Race to the Top, Common Core and ESSA have all affected many American students, teachers, administrators and parents. Race to the Top, which awarded \$4 billion to 18 states and the District of Columbia through a competitive grant, supported comprehensive education reform and innovation focused on developing standardized assessments; collecting data to measure student growth and improvement; developing and retaining effective teachers; and improving low-achieving schools.¹ Since their release, the District of Columbia and all but four states have adopted the Common Core State Standards.² Most recently, ESSA replaced No Child Left Behind. The act, which passed both houses of Congress with bipartisan support, seeks to create equal opportunity and ensure students in all public schools are prepared for success in college or careers.³

Yet despite these wide-reaching initiatives, funding inequities persist. Students in the highest poverty districts each receive about \$1,000 less in state and local funding than those in districts with lower poverty rates.⁴ While some progress has been made on college enrollment for Hispanic students, race-based and income-based achievement gaps also persist. In the 2015–16 school year, 88 percent of white students graduated high school, compared to only 79 percent of Hispanic and 76 percent of black students.⁵ In 2016, 42 percent of white 18- to 24-year-olds were enrolled in college—more than the 36 percent college enrollment rate for black young adults but not measurably different from the 39 percent of Hispanic young adults. College enrollment for Hispanic young adults has actually grown steadily since 2010, when the rate was only 22 percent.⁶

The scale of these policy changes—and the persistence of achievement gaps and inequities—makes this an opportune moment to take stock of the perspectives of the American public, parents, students, educators and employers on K–12 education. This report pulls together findings from a range of surveys that explore the perspectives of particular populations on specific topics in K–12 education to provide a broader picture of public opinion across multiple topics. In doing so, it seeks to identify common ground and contradictions that emerge within and between populations. Elevating the views of the public, parents, students, educators and employers can help position future communications, research and engagement to address the concerns, beliefs and values these stakeholders bring to education so their voices will drive policy change and implementation.

¹ U.S. Department of Education, "Race to the Top Program Executive Summary" (Washington, DC: U.S. Department of Education, November 2009), https://www2.ed.gov/programs/racetothetop/executive-summary.pdf.

² Education Week, "Map: Tracking the Common Core State Standards," June 29, 2015, updated September 18, 2017, https://www.edweek.org/ew/section/multimedia/map-states-academic-standards-common-core-or.html.

³ U.S. Department of Education, "Every Student Succeeds Act (ESSA)" (Washington, DC: U.S. Department of Education, 2017), https://www.ed.gov/ESSA.

⁴ lvy Morgan and Ary Amerikander, "Funding Gaps: An Analysis of School Funding Equity Across the U.S. and Within Each State" (Washington, DC: The Education Trust, February 2018), https://lk9gl1yevnfp2lpq1dhrqe17-wpengine.netdna-ssl.com/wp-content/uploads/2014/09/FundingGapReport_2018_FINAL.pdf.

⁵ National Center for Education Statistics, "Public High School Graduation Rates" (Washington, DC: U.S. Department of Education, May 2018), https://nces.ed.gov/programs/coe/indicator_coi.asp.

⁶ Ibid.

Through a review of recent opinion research and original focus groups conducted with employers at small businesses and organizations, this report provides insight into public and other stakeholder opinion on the following questions:

- What is the purpose of public K-12 education?
- What should students learn in K-12 education?
- What do employers say about employees, the workforce and K–12 education?
- How do people think schools measure up?
- What are the challenges faced by K-12 education today?
- What roles should government and employers play in improving K-12 education?

FINDINGS IN BRIEF

Americans believe public education should not only focus on academics and college preparation but should also help students develop career and interpersonal skills and prepare them for citizenship and the workforce. While Americans do most often cite academic preparation as the main goal of public education, half believe the main goal should be either to prepare students to be good citizens or prepare them for work. The aspects of school quality considered most important are the teaching of cooperation, respect and problem-solving skills and the offering of technology and engineering classes.

This report also reveals a desire for new standards of assessment. Americans understand the importance of measuring student growth but recognize that current standardized tests do not measure everything that is important in education, such as the development of interpersonal skills.

While Americans consistently rate their local public schools more favorably than schools nationally, few Americans believe schools are doing a good job at developing work habits, providing factual information, preparing students to think critically or preparing them to be good citizens. Only about half of high school students think their schools are helping them understand their career options.

Additionally, employers in focus groups said it was difficult to find good applicants. In surveys, most employers say college graduates lack critical thinking and problem-solving skills. Employers in focus groups indicated that lack of resources, insufficient support and outdated systems prevent teachers from being as effective as possible, while Americans surveyed consistently cite lack of funding as the biggest problem schools face.

According to most Americans, no single entity or institution is solely responsible for improving public education. When considering the responsibilities of various levels of government, Americans believe state and local governments should have the largest role in deciding how to fix failing schools and setting educational standards, while the federal government should play the largest role in ensuring everyone has access to a high-quality education. Employers in focus groups suggested ways local businesses can also take part in career preparation. Surveys with parents found they believe their roles include helping children develop social skills.

The report concludes with implications and recommendations for research, engagement and communications.

METHODOLOGY IN BRIEF

This report is based on a review of existing opinion research and on original focus groups with employers conducted by Public Agenda.

Review of opinion research

The review of existing opinion research synthesizes the results of surveys of the general public, parents, teachers, students and other stakeholders. The surveys were identified through searches of research databases, gray literature and peer-reviewed articles. Only surveys published since 2015 are included, except for one published in 2013 that provides additional data on parents' perspectives. As much as possible, this report uses the exact wording of questions and responses from each survey to present findings accurately. As it also uses the racial and ethnic terminology used in the original surveys, this terminology varies throughout the report. Some surveys, for example, use the term "black," while others use "African-American," and some use "Hispanic," while others use "Latino." Many surveys, including the U.S. Census's American Community Survey, combine "black or African-American" and "Hispanic, Latino or Spanish origin," respectively, into single response categories, so, for the purpose of this report, we assume "black" and "African-American" represent largely the same population, as do "Hispanic" and "Latino."

Employer perspectives

Public Agenda convened three two-hour focus groups across the United States with a total of 30 supervisors, managers or other employees who were involved in the hiring process at their businesses or organizations. All participants were employed at businesses or organizations with fewer than 500 employees. In all groups, participants were recruited by professional market research firms according to Public Agenda's specifications. Participants were recruited so that at least four industries were represented in each group, and the groups included a mix of people who manage, supervise or hire high school graduates, college graduates and both. Participants were recruited to represent a cross section of the public in the three locations.

Focus groups took place in market research facilities in April and May 2018 in Oakland, California; Blue Ash, Ohio, a suburb of Cincinnati; and Taylors, South Carolina, an unincorporated suburb of Greenville. These locations were chosen for their variety in size, region and economy.

⁷ Some non-opinion studies are included on topics for which opinion research is limited or unavailable.



MAIN FINDINGS

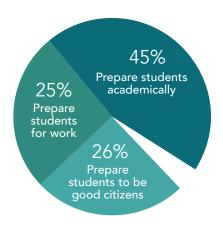
What is the purpose of public K–12 education?

Many Americans believe the purpose of K–12 education is not only to teach academics, such as math and science, but to prepare students for work and to be good citizens. In fact, most believe K–12 education has a lot of responsibility for ensuring workers have the skills and education they need to be successful in today's economy.

• Although preparing students academically is the most often cited goal of public education, Americans also believe that schools should prepare students to be good citizens and for work. While about half—45 percent—of Americans believe that the main goal of public education should be to prepare students academically, 26 percent believe that the main goal should be to prepare students to be good citizens and 25 percent say it is to prepare them for work; see figure 1.8 Preparing students academically may encompass a range of goals, including ensuring their success in college or providing the academic skills they need for the workforce.

Preparing students academically is the most often cited goal of public education.

Figure 1. Percent of Americans who indicate they think the main goal of a public school education is to prepare students academically, to prepare them for work or to prepare them to be good citizens:



NOTE: Respondents who refused the question or provided answers outside the three provided choices are not represented in the graph.

Source: PDK International, "Why School? The 48th Annual PDK Poll of the Public's Attitudes Toward the Public Schools," 2016.

Beliefs about the purpose of education vary by political affiliation and residency. Residents of rural areas are more likely to indicate the main goal of education is to prepare students for work, while those in urban areas more often cite preparing students academically. Only 22 percent of conservatives and 24 percent of moderates believe the goal of public education should be to prepare students to be good citizens, as compared to 33 percent of liberals.9

⁸ PDK International, "Why School? The 48th Annual PDK Poll of the Public's Attitudes Toward the Public Schools" (Bloomington, IN.: PDK International, 2016), https://www.heartland.org/_template-assets/documents/publications/PDKpollofpublicopinion2016.pdf.

⁹ Ibid

- Most Americans believe the public K–12 education system has a lot of responsibility for preparing people for the workforce. Sixty percent of Americans indicate the public K–12 education system should have a lot of responsibility for ensuring the American workforce has the skills and education to be successful in today's economy. A slightly smaller proportion—52 percent—feels this way about colleges and universities, and 49 percent believe employers hold a lot of responsibility; see figure 2.¹⁰
- Even more Americans—72 percent—indicate that individuals themselves should have a lot of responsibility for making sure the American workforce has the right skills and education to be successful in today's economy. 11 This sentiment also emerged in Public Agenda's focus groups with employers from small businesses and organizations. 12 Many participants in the employer focus groups said they believed individuals are responsible for their own learning and success in school and in the workforce. As discussed below with regard to the challenges public education faces today, the employers in the focus groups believed laziness is a major hindrance to success; see page 32. Upon probing, however, participants also admitted that other factors, such as variation in quality among schools, can also affect students' learning and success.

I think the biggest part of the human condition is to continue learning. And I think that a lot of kids don't realize they need to continue learning as they're getting older."

– Employer in Greenville, South Carolina¹³

You do get some basic skills from schooling, but real-life experience is more valuable to me than an education. I have a master's degree, but it doesn't change how I fight fires."

– Employer in Blue Ash, Ohio

Surveys of the general public show, perhaps not surprisingly, that Republicans and independents who lean Republican emphasize the importance of individuals' own role in making sure they are prepared for the workforce, while Democrats and Democratic-leaning independents are more likely to point to public schools, colleges and the state and federal governments as being responsible for ensuring the workforce has the right skills and education to be successful in today's economy.¹⁴

¹⁰ Pew Research Center, "The State of American Jobs: How the Shifting Economic Landscape Is Reshaping Work and Society and Affecting the Way People Think About the Skills and Training They Need to Get Ahead" (Washington, DC: Pew Research Center, October 6, 2016), http://assets.pewresearch.org/wp-content/uploads/sites/3/2016/10/ST_2016.10.06_Future-of-Work_FINAL4.pdf.

¹¹ Ibic

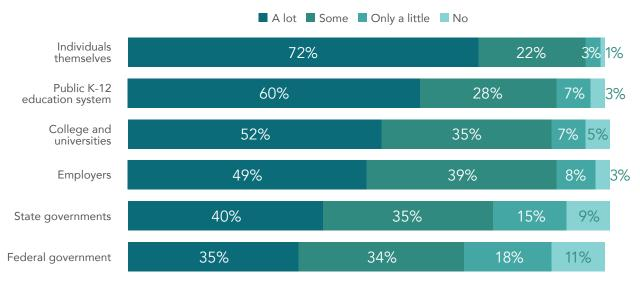
¹² Although Public Agenda's focus groups with employers concentrated on the views regarding public K-12 education of supervisors, managers and other professionals from small businesses and organizations who are involved in hiring, participants in these groups also spoke as parents or community members with vested interests in K-12 education.

¹³ Focus group quotations have been minimally edited for clarity.

¹⁴ Pew Research Center, "The State of American Jobs" 2016, http://assets.pewresearch.org/wp-content/uploads/sites/3/2016/10/ST_2016.10.06_Future-of-Work_FINAL4.pdf.

Most Americans believe the public K–12 education system has a lot of responsibility for preparing the workforce.

Figure 2. Percent of Americans who say each of the following should have a lot, some, only a little or no responsibility in making sure the American workforce has the right skills and education to be successful in today's economy:



Source: Pew Research Center, "The State of American Jobs: How the Shifting Economic Landscape Is Reshaping Work and Society and Affecting the Way People Think About the Skills and Training They Need to Get Ahead," 2016.

• Most high school students believe they will pursue a college degree after high school, and most parents expect their children to attend college full time. Seventy-one percent of high school students indicate they plan to attend a two- or four-year college, while only 5 percent say they will work full time after high school.

Among parents with children in public schools, 61 percent expect their child to attend college full time, and 22 percent expect their child to work part time and study part time. Only 7 percent of parents expect their child to work full time upon completing high school.

6

Students' and parents' expectations about college enrollment are not far off: according to the U.S. Bureau of Labor Statistics, in October 2017, 61 percent of high school graduates were enrolled full time in a university or college, with women more likely to enroll than men.¹⁷

While 81 percent of Asian students, 75 percent of black or African-American students and 71 percent of white students expect to attend a two- or four-year college, only 65 percent of Hispanic or Latino students indicate this. ¹⁸ Likewise, fewer Hispanic public school parents—47 percent—say their child will go to college full time than do black—57 percent—or white—64 percent—public school parents. Additionally, more public school parents of girls—67 percent—indicate their child will go to college full time than public school parents of boys—55 percent. ¹⁹

¹⁵ YouthTruth, "Learning from Student Voice: College and Career Readiness" (San Francisco, CA: YouthTruth, 2016), http://www.youthtruthsurvey.org/wp-content/uploads/2016/01/YouthTruth-Learning-From-Student-Voice-College-and-Career-Readiness-2016.pdf.

¹⁶ PDK International, "The 49th Annual PDK Poll of the Public's Attitudes Toward the Public Schools" (Arlington, VA: PDK International, 2017), http://pdkpoll.org/assets/downloads/PDKnational_poll_2017.pdf.

¹⁷ U.S. Bureau of Labor Statistics, "College Enrollment and Work Activity of Recent High School and College Graduates Summary" (Washington, DC: U.S. Department of Labor, April 26, 2018), https://www.bls.gov/news.release/hsgec.nr0.htm.

¹⁸ YouthTruth, "Learning from Student Voice: How Prepared do Students Feel for College and Career?" (San Francisco, CA: YouthTruth, 2017), http://youthtruthsurvey.org/wp-content/uploads/2017/07/Learning-from-Student-Voice-College-and-Career-Readiness-2017.pdf.

¹⁹ PDK International, "49th Annual PDK Poll," 2017, http://pdkpoll.org/assets/downloads/PDKnational_poll_2017.pdf.

What should students learn in public K-12 education?

Overall, Americans support the concept behind the Common Core State Standards, but the name "Common Core" provokes negative reactions. Although Americans understand the importance of science, technology, engineering and math (STEM) studies, they may be shifting toward emphasizing English, reading and writing. Americans also think it is important for schools to provide factual information and teach students to think critically. They believe the most important indicator of school quality is the teaching of cooperation, respect and problem solving. Most Americans also believe it is important for K–12 education to teach students to be good citizens. In terms of career readiness, most Americans support offering more career skills classes, and most would favor having more career- or skills-based classes over having more honors classes. While most Americans do believe standardized tests should be administered and schools should be held accountable for test scores, fewer believe testing does a good job at measuring what they find most important, such as interpersonal skills.

Academic preparation

Support for the Common Core State Standards has increased since 2015.
 When the Common Core was described to Americans in 2017, 61 percent supported the use of it in their states, up from 54 percent who supported it in 2015. The name "Common Core" still provokes negative reactions, however. In 2017, support dropped to 41 percent when "Common Core" was mentioned in the guestion.²⁰

Most Democrats and Republicans support Common Core. Among Democrats and Republicans support holds at 61 percent and 64 percent, respectively, when the term "Common Core" is not mentioned.²²

• Fewer teachers than parents support Common Core. While 57 percent of parents support the Common Core standards, teachers show less support, even when the term "Common Core" is not mentioned, with only 45 percent favoring the standards and 44 percent opposed to them.²¹

²⁰ Martin R. West, Michael B. Henderson, Paul E. Peterson and Samuel Barrows, "The 2017 EdNext Poll on School Reform: Public Thinking on School Choice, Common Core, Higher Ed, and More," Education Next 18, no. 1 (Winter 2018): 32–52, http://educationnext.org/files/ednext_xviii_1_poll.pdf.

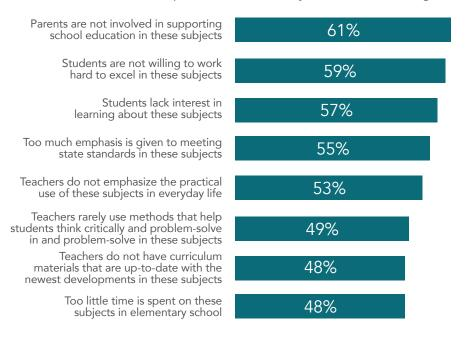
²¹ Michael B. Henderson, "Education Next—Program on Education Policy and Governance—Survey 2017" (Cambridge, MA: Education Next, 2017), http://educationnext.org/files/2017ednextpoll.pdf.

²² Ibid.

- The percentage of Americans who believe mathematics is the one subject K–12 schools need to emphasize more has dropped since 2013. In response to an open-ended question, 30 percent of Americans in 2013 indicated math was the one subject schools should emphasize more, but in 2017 only 18 percent indicated math was the subject schools should emphasize more.²³ The percentage of Americans who indicated English/grammar/writing/reading should be emphasized more remained consistent in 2013 and 2017, at 19 percent. In 2017, the third most cited subject was history/civics/current events, with 12 percent indicating this was the topic to emphasize more and 9 percent indicating science/engineering.²⁴
- Americans believe parents' lack of involvement in supporting STEM courses and students' lack of motivation and interest are big problems with regard to teaching STEM. Nearly half believe not enough time is spent on STEM courses in elementary school. Too little time spent on STEM courses in elementary school is seen as a big problem in the teaching of STEM by 48 percent of Americans, but it is not the top problem Americans believe STEM courses face.²⁵ More cite lack of involvement by parents and lack of interest or willingness on the part of students to work hard in these subjects as big problems in the teaching of STEM; see figure 3.

Most Americans see many problems related to STEM in public K-12 schools.

Figure 3. Percent of Americans who say that, when thinking about science, technology, engineering and math education in the nation's K–12 public schools these days, each of the following is a big problem:



Source: Pew Research Center, "Survey Questionnaire and Topline: 2017 STEM Survey Questionnaire," 2017.

²³ Math is defined in 2013 as including math/mathematics/arithmetic and in 2017 as including math/statistics.

²⁴ Pew Research Center, "Survey Questionnaire and Topline: 2017 STEM Survey Questionnaire" (Washington, DC: Pew Research Center, 2017), http://assets.pewresearch.org/wp-content/uploads/sites/3/2018/01/08155828/PS_2018.01.09_STEM_TOPLINE.pdf.

²⁵ Pew Research Center, "2017 STEM Survey," 2017, http://assets.pewresearch.org/wp-content/uploads/sites/3/2018/01/08155828/PS_2018.01.09_STEM_ TOPLINE.pdf.

Most Americans believe it is important for schools to provide factual information and teach students to
think critically. Eighty-five percent of Americans believe it is extremely or very important to provide students
with factual information, and 82 percent believe it is extremely or very important for students to learn to think
critically across subject areas; see figure 4.²⁶ Employers in focus groups also reinforced the importance of
factual information, specifically citing when studying history.

Don't try to change history. If it was a bad part of history, say, 'This was a dark part of our history, but this is what we as a country can learn from.'"

Employer in Greenville, South Carolina

Americans believe it is important for schools to provide factual information and prepare students to think critically.

Figure 4. Percent of Americans who indicate each of the following is extremely or very important for schools to do:



Source: PDK International, "Why School? The 48th Annual PDK Poll of the Public's Attitudes Toward the Public Schools," 2016.

Interpersonal skills

• For Americans, teaching interpersonal skills is the most important factor of school quality. Thirty-six percent of Americans believe teaching cooperation, respect and problem-solving skills is the most important factor of school quality—an even greater percentage than Americans who believe technology and engineering or advanced academic classes is the most important; see figure 5. Only 8 percent believe extracurricular activities and only 6 percent believe standardized test performance are the most important factors of school quality.²⁷

Liberals and women are more likely than moderates, conservatives and males to indicate that teaching cooperation, respect and problem solving and offering art and music classes are highly important to school quality. Additionally, while 84 percent of liberals indicate advanced academic classes are highly important to school quality, only 70 percent of moderates and 77 percent of conservatives say this.²⁸


²⁶ PDK International, "48th Annual PDK Poll," 2016, https://www.heartland.org/_template-assets/documents/publications/PDKpollofpublicopinion2016.

²⁷ PDK International, "49th Annual PDK Poll," 2017, http://pdkpoll.org/assets/downloads/PDKnational_poll_2017.pdf.

²⁸ Ibid.

Teaching interpersonal skills is the most important factor of school quality for Americans.

Figure 5. Percent of Americans who indicate each of the following factors is the most important in school quality:



Source: PDK International, "The 49th Annual PDK Poll of the Public's Attitudes Toward the Public Schools," 2017.

Americans may not prioritize standardized test scores because nearly half believe the tests do not
measure everything they think is important in education, such as interpersonal skills. But that does not
mean Americans want to get rid of testing. Although over half of Americans—58 percent—are confident
that standardized tests do a good job at measuring how well their children are learning, only 42 percent of
Americans believe performance on these tests is a highly important factor of school quality. One possible

Non-white Americans, conservatives, Americans with household incomes less than \$50,000 and Americans without college degrees are more likely than others to indicate standardized test scores are an important indicator of school quality.³⁰

explanation for why many do not believe standardized test performance is an important factor of school quality is that around half of Americans—49 percent—do not think standardized tests measure the aspects of education that are most important to them personally. Furthermore, only 39 percent of Americans are somewhat or very confident that standardized tests do a good job at measuring interpersonal skills.

The large majority of Americans, however—84 percent—still believe the tests should be administered, and 66 percent believe schools should be held accountable for bad scores.²⁹

The teachers are so focused on making sure the students pass the test that they can't teach the social skills or anything that they really need in life. How's that test they didn't pass in sixth grade going to help you learn how to deal with people? It's not."

- Employer in Blue Ash, Ohio

Most Americans value preparing students to work successfully in groups. Seventy-six percent of Americans
believe it is extremely or very important for schools to prepare students to work successfully in groups.³¹
Perhaps not surprisingly, many employers in the focus groups also emphasized the importance of working
together.

We look for people who are able to work with the team." – Employer in Oakland, California

• In focus groups with employers, participants believed all six competencies of deeper learning are important qualities for employees. When asked where employees learn these skills, however, employers did not immediately think of K–12 but, rather, raised home life and personal experiences. Although the term "deeper learning" was not introduced in the focus groups, most employers indicated the six competencies of deeper learning—academic knowledge, critical thinking and problem solving, working collaboratively, communicating effectively, directing one's own learning and having a belief in one's ability to grow—were important qualities in employees. When asked where they believed employees learn these skills, most did not think of K–12. When prompted, though, most participants agreed these skills should be taught in K–12 schools.

In fact, focus group participants consistently held that people learn interpersonal skills from their parents, or that they are simply born with or without these skills. When asked specifically about K–12 education, an employer in Oakland did say that learning these skills "happens indirectly" in school. Similarly, participants in focus groups conducted by Hattaway Communications with parents, teachers and students believed it was necessary for students to develop and strengthen the six competencies of deeper learning in K–12.³²

"Things like communication—I always had to do presentations in class. Working in teams happens in the classroom. Being self-sufficient—when it came to getting work done and turning it in. Adaptability—I've always had to move from one grade to another. Being reliable—I had to get to school on time. Being detail oriented—definitely. It's not written into the curriculum, but you have to have the skills to make it through."

- Employer in Oakland, California

³¹ PDK International, "48th Annual PDK Poll," 2016, https://www.heartland.org/_template-assets/documents/publications/PDKpollofpublicopinion2016. pdf.

³² Hattaway Communications, "Deeper Learning Audience Research Insights" (Washington, DC: Hattaway Communications, 2017).

Citizenship and life skills

- Most Americans think it is important for schools to prepare students to be good citizens. Eighty-two percent of Americans say it is extremely or very important for students in public K–12 to learn to be good citizens.³³
- Employers in focus groups stated that schools could provide good opportunities for students to learn to become good citizens. Across all three focus groups, employers often indicated schools are good places for students to learn about diversity, different cultures and how to work with people who are different from them. Consistent with our focus group findings, a survey conducted by PDK found 49 percent of parents would strongly prefer their child attend a diverse school, and 55 percent say diversity is very important. Although focus group participants admitted they were unsure about the current state of civics curricula in schools, their ideas for student objectives included learning how to fulfill civic duties and understanding how the government works.

Fifty-seven percent of blacks believe it is extremely important for schools to prepare students to be good citizens, making it the most important objective of education among blacks. Only 37 percent of Hispanics and 43 percent of whites say preparing students to be good citizens is an extremely important school objective. Instead, Hispanics and whites are most likely to prioritize developing good work habits.³⁴

Democrats are more likely than Republicans and Black and Hispanic parents are more likely than white parents to cite the importance of diversity in schools. Seventy-two percent of Black parents, 57 percent of Hispanic parents and 48 percent of white parents say racial and ethnic diversity is very important.³⁷

- About half of parents strongly prefer racially diverse schools, and about half say diverse schools create better learning environments. Few, however, would be willing to make longer commutes for diversity. Fortynine percent of parents would strongly prefer their child attend a diverse school, and 55 percent say diversity is very important. Fifty-one percent of parents say racially diverse schools produce a better learning environment for white students, while 55 percent say diverse schools create better learning environments for black and Hispanic students. Fifty-seven percent of parents, however, say they would send their child to a closer, less diverse school if the racially diverse school was farther away. 36
- Employer focus group participants believed that, in addition to offering academic and career courses and helping students develop interpersonal skills, K–12 education should help them develop life skills. Employers participating in the focus groups thought schools should offer financial literacy courses that would teach students about debt, savings and budgeting; courses in home economics; and courses providing basic communication skills. Participants also believed schools should help students develop such skills as accountability, time management and how to present oneself professionally.

 $^{33 \}quad PDK \ International, "48th Annual PDK \ Poll," \ 2016, https://www.heartland.org/_template-assets/documents/publications/PDK \ polliofpublicopinion 2016.pdf.$

³⁴ Ibid

³⁵ PDK International, "49th Annual PDK Poll," 2017, http://pdkpoll.org/assets/downloads/PDKnational_poll_2017.pdf.

³⁶ Ibid.

³⁷ Ibid.

When my 24-year-old was in middle school, he took this class called lifestyle and that was the best class he has ever taken. It taught him how to live on his own and how to manage a checkbook, how to do a budget. I mean, it's just basic living. How to run a washing machine and dryer. That basic stuff, they taught them that."

— Employer in Greenville, South Carolina

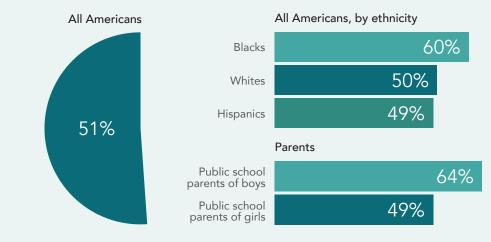
Workforce preparation

• Most Americans support offering programs or classes that will help students when they enter the workforce, and most believe schools should offer more career skills classes. Eighty-six percent of Americans think schools should offer licensing or certificate programs in specific fields that will allow students to enter the workforce directly from high school, and 82 percent think career skills classes should be offered even if they take time away from academic classes. Eighty-two percent of Americans indicate engineering and technology classes are extremely or very important to school quality, and 51 percent of Americans believe more career-focused courses should be offered in high schools in their community than are offered now.³⁸

Support for offering more career skills classes than are offered now varies by race/ethnicity and between parents of boys and parents of girls. While 60 percent of blacks support offering more of these classes, only 50 percent of whites and 49 percent of Hispanics do. Additionally, while 64 percent of parents with a boy in a public school believe more job or career skills courses should be offered, only 49 percent of parents with a girl in a public school believe this; see figure 6.³⁹

About half of Americans believe schools in their communities should offer more career skills classes than they do now. Support for these classes varies among different groups, however.

Figure 6. Percent who think public high schools in their community should offer more job or career skills classes than they do now:



Source: PDK International, "The 49th Annual PDK Poll of the Public's Attitudes Toward the Public Schools," 2017.

³⁸ Ibid

³⁹ Ibid.

- When forced to choose, most Americans favor having more career- or skills-based classes over having more honors classes. In a forced-choice question, Americans were asked if they thought it was better to have more honors or advanced academic classes or more career, technical or skills-based classes. Only 21 percent of Americans chose more honors classes, while 68 percent chose more career, technical or skills-based classes. Compared to all Americans, however, parents with at least one child in public schools are 9 percentage points more likely to indicate they would prefer more honors classes.⁴⁰
- An overwhelming majority of Americans value the teaching of good work habits in school. Ninety percent of Americans believe it is extremely or very important to help students develop good work habits.⁴¹
- Some focus group participants believed K–12 education should do more to meet the needs of students who will not attend college. Overall, focus group participants believed college is not for everyone, and that some students should be prepared to enter directly into the workforce from high school. They favored schools offering distinct pathways for those looking to go to college and those looking to enter the workforce. They said students who do not wish to pursue college should still have an opportunity to be successful in the workforce, and public high schools should help them develop the necessary skills to do so. Participants saw this dual-pathway approach as a pragmatic way to meet the needs both of students they described as not necessarily cut out for college and of employers who need blue-collar employees.

I went to the regular high school. I took electrical classes, I took woodshop, I took welding, I took car mechanics. But my wife went to the same high school and she was brought up on the path to college. We both went to the same school, but they had her on a college path. I was on the blue-collar path. I made a living and built my way up because of my hands and having to develop those skills."

— Employer in Greenville, South Carolina

⁴⁰ PDK International, "48th Annual PDK Poll," 2016, https://www.heartland.org/_template-assets/documents/publications/PDKpollofpublicopinion2016.pdf.

⁴¹ Ibid.

What do employers say about employees, the workforce and public K–12 education?

According to multiple studies and findings from the focus groups with employers, most employers look for employees who can work with others, solve problems and think critically, yet many employers indicate these are difficult skills to find in applicants. Among hard skills, employers say it is difficult to find applicants with writing proficiency, public speaking and data analysis skills. Employers in focus groups stated finding good applicants was difficult, even for entry-level positions.

Ability to work with others, solve problems and think critically are among the essential qualities
employers look for in job applicants and employees. Multiple studies have found that most employers say it
is essential for job applicants to be able to work with others, solve problems, think critically and communicate
effectively in person and online.⁴²

If think problem solving is important to a supervisor. I want people who can solve their own problems because it's going to take more off my plate when errors occur. I think it's impressive when someone can say this is when the error occurred, this is how we can fix it for next time."

— Employer in Oakland, California

We look for people who are resourceful, can communicate and work with the team."

- Employer in Oakland, California

• Teachability is among the characteristics employers in focus groups said they seek in employees. In addition to emphasizing teamwork and communication skills, employers at small businesses and organizations in Public Agenda's focus groups said they look for employees who are teachable, honest, self-motivated, reliable and eager to learn and develop skills.

⁴² Guy Berger, "Data Reveals the Most In-Demand Soft Skills Among Candidates," *LinkedInTalent Blog*, August 30, 2016, https://business.linkedin.com/talent-solutions/blog/trends-and-research/2016/most-indemand-soft-skills; Kevin Gray and Andrea Koncz, "The Key Attributes Employers Seek on Students' Resumes" (Bethlehem, PA: National Association of Colleges and Employers, November 30, 2017), https://www.naceweb.org/about-us/press/2017/the-key-attributes-employers-seek-on-students-resumes; Committee for Economic Development of the Conference Board, "What Are Essential Competencies on the Job?" (Arlington, VA: Committee for Economic Development of the Conference Board, 2015), https://www.insidehighered.com/sites/default/server_files/files/151007%20CED%20Survey%20Results%203.pdf.

They're really motivated, really interested in learning—those are the type of employees I like. They excel in what they're doing because they have the interest in doing it."

- Employer in Blue Ash, Ohio

I just think that somebody that's willing to want to learn and is teachable—that's extremely important. You have to be willing to want to learn and be able to be teachable to do it."

- Employer in Blue Ash, Ohio

• In general, focus group participants felt it was difficult to find good applicants. Employers said they receive many applications, but most applicants do not have all the skills required for the positions they need to fill. Some expressed surprise about how difficult it can be to fill even entry-level positions, such as receptionist. One employer in Cincinnati who worked in construction said people don't have the skills for entry-level positions or may not be interested in attaining them.

Hiring task workers and laborers for construction is getting harder and harder. The job market is tight. They're not teaching crafts at schools anymore like they were—carpentry and masonry and those types of things. And kids don't want to do that."

- Employer in Blue Ash, Ohio

- Only half of managers feel college graduates are prepared to enter the workforce. In a survey conducted by PayScale of about 64,000 employers who directly supervise at least one employee, 50 percent of managers said they do not feel college graduates are prepared to enter the workforce, indicating potential employees may not be learning the workplace skills they need in either K–12 or higher education.⁴³
- Most employers believe critical thinking and problem solving are difficult soft skills to find in new
 applicants. In multiple studies and our focus groups, most managers indicate critical thinking and problem
 solving are the soft skills they have the most difficulty finding in recent college graduates; see figure 7.44 Focus
 group employers said that, although they get many applicants, it is rare to find someone with all the skills they
 need.

I think that a majority of the population do not have the skills. I don't know which ones are lacking, but I want to say common sense. I think a lot of people appear to be lacking common sense."

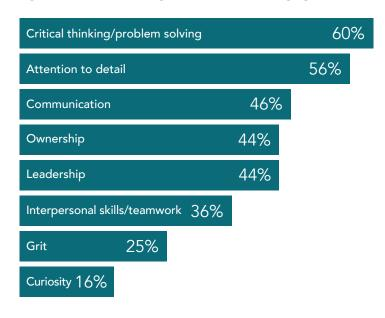
— Employer in Oakland, California

⁴³ PayScale, "Leveling Up: How to Win in the Skills Economy" (Seattle, WA: PayScale, 2016), https://www.payscale.com/data-packages/job-skills.

⁴⁴ Committee for Economic Development of the Conference Board, "What Are Essential Competencies?" 2015, https://www.insidehighered.com/sites/default/server_files/files/151007%20CED%20Survey%20Results%203.pdf.; PayScale, "Leveling Up," 2016, https://www.payscale.com/data-packages/jobskills.

Critical thinking and problem-solving skills are among the most difficult soft skills to find in an applicant.

Figure 7. Percent of managers who feel new college graduates are lacking the following skills:



Source: PayScale, "Leveling Up: How to Win in the Skills Economy," 2016.

- Most employers look at a candidate's grade point average (GPA). Although GPA is not usually one of the first qualities mentioned as important in a good candidate, 70 percent of employers indicate they do screen candidates by GPA, with most of those who plan on screening having a cutoff of 3.0.⁴⁵
- Employers across the three focus groups often indicated prior work experience is important, since employees learn most of their technical skills on the job. Many employers indicated that, although having a degree or college education proves an individual is willing to put in time and is dedicated to accomplishing a goal, it does not necessarily mean the person has the real-life skills needed for a job.
- You do learn from your mistakes, and that's where you get your experience in real life. But they don't teach real-life stuff in college. Everyone in college is trying to get an A. They're not actually doing anything but for themselves. They don't have a company that they're trying to grow. They don't have a paycheck that they're trying to get. So I would say experience in the actual workforce is most important."

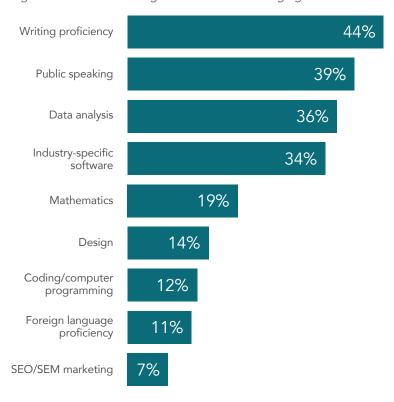
 Employer in Blue Ash, Ohio

⁴⁵ Gray and Koncz, "Key Attributes Employers Seek," 2017, https://www.naceweb.org/about-us/press/2017/the-key-attributes-employers-seek-on-students-resumes.

Among hard skills, writing proficiency, public speaking and data analysis skills are the most difficult to
find in recent college graduates. Out of about 70,000 managers who completed the PayScale employee
compensation survey, 44 percent feel recent college graduates lack writing proficiency, making it the skill most
often cited as lacking in new college graduates; see figure 8.46

Writing proficiency and public speaking skills are among the hard skills most difficult to find in an applicant.

Figure 8. Percent of managers who feel new college graduates are lacking the following skills:



Source: PayScale, "Leveling Up: How to Win in the Skills Economy," 2016.

• While some skills are prioritized across careers, others are more highly valued in specific fields. One study found that communication, organizational and writing skills are, on average, most commonly sought by employers. There are, however, unique skills that are valued by job function. For example, while attention to detail and creativity are highly valued for design jobs, with less emphasis placed on customer service skills, customer service skills are more highly valued for sales positions. 47 Additionally, demand for interpersonal skills varies with industry. Not surprisingly, soft skills are most in demand in industries where interpersonal interactions are most frequent, such as retail and human resources. 48

⁴⁶ PayScale, "Leveling Up," 2016, https://www.payscale.com/data-packages/job-skills.

⁴⁷ Burning Glass Technologies, "The Human Factor: The Hard Time Employers Have Finding Soft Skills" (Boston, MA: Burning Glass Technologies, November 2015), https://www.burning-glass.com/wp-content/uploads/Human_Factor_Baseline_Skills_FINAL.pdf.

⁴⁸ Berger, "Data Reveals the Most In-Demand Soft Skills," 2016, https://business.linkedin.com/talent-solutions/blog/trends-and-research/2016/most-indemand-soft-skills.

How do people think public schools measure up?

Americans rate their local public schools more favorably than schools nationally, and most parents rate private or parochial schools in their communities more favorably than they do public schools, including charter schools. Few Americans believe schools are doing a good job at developing work habits, providing factual information, preparing students to think critically or preparing them to be good citizens. Only about half of high school students think their schools are helping them understand career options, and many workers say they learned their interpersonal skills through work and life experience, not formal education.

• Overall, Americans rate their local public schools more highly than public schools nationally—a consistent trend since 1974.⁴⁹ One survey found 54 percent of Americans would give the public schools in their community a grade of A or B, whereas only 23 percent would give public schools nationally an A or B.⁵⁰ This survey also found more teachers and parents rate their community schools favorably than do Americans in general; see figure 9. In an AP-NORC survey, 45 percent of Americans rate the quality of education at their local schools as excellent or good, whereas only 26 percent feel the same about the nation's public schools.⁵¹

Confidence in public schools varies by political affiliation and residency. Forty-one percent of Democrats have a great deal or quite a lot of confidence in the public schools, while only 30 percent of Republicans do.⁵² Additionally, 70 percent of urban parents say their child's school is good or excellent, compared to 81 percent of suburban parents and 76 percent of rural parents who say this.⁵³

⁴⁹ PDK International, "49th Annual PDK Poll," 2017, http://pdkpoll.org/assets/downloads/PDKnational_poll_2017.pdf.

⁵⁰ Henderson, "Education Next—Survey 2017," 2017, http://educationnext.org/files/2017ednextpoll.pdf.

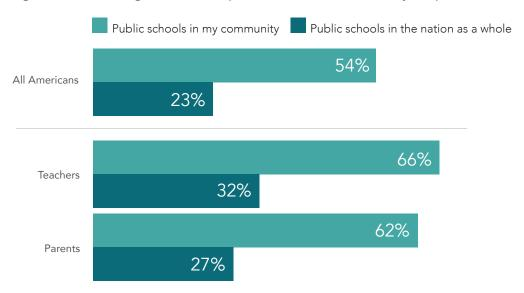
⁵¹ Associated Press-NORC Center for Public Affairs Research, "Education in the United States: Choice, Control, and Quality," Issue Brief (Chicago: Associated Press-NORC Center for Public Affairs Research, May 2017), http://www.apnorc.org/PDFs/Education/APNORC_Education%20in%20US.pdf.

⁵² Frank Newport, "Americans' Confidence in Institutions Edges Up" (Washington, DC: Gallup, June 26, 2017), http://news.gallup.com/poll/212840/americans-confidence-institutions-edges.aspx.

⁵³ Trevor Tompson, Jennifer Benz and Jennifer Agiesta, "Parents' Attitudes on the Quality of Education in the United States" (Chicago, IL: Associated Press-NORC Center for Public Affairs Research, August 2013), http://www.apnorc.org/PDFs/Parent%20Attitudes/AP_NORC_Parents%20Attitudes%20 on%20the%20Quality%20of%20Education%20in%20the%20US_FINAL_2.pdf.

Americans rate their local public schools more highly than public schools nationally.

Figure 9. Percent who give an A or B to public schools in their community and public schools in the nation as a whole:

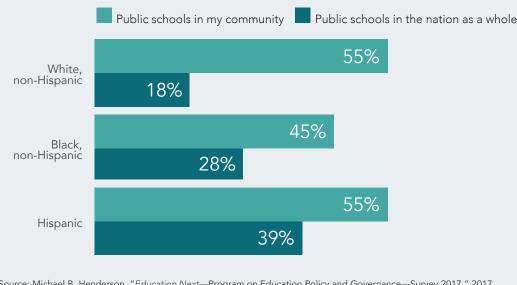


Source: Michael B. Henderson, "Education Next—Program on Education Policy and Governance—Survey 2017," 2017.

Fewer black Americans give the public schools in their communities an A or B than do white or Hispanic Americans. Only 45 percent of black, non-Hispanic Americans would grade their local public schools with an A or B, as compared to 55 percent of white non-Hispanics and 55 percent of Hispanics. White non-Hispanics are least likely to give public schools nationally an A or B, however, while blacks, non-Hispanics and Hispanics rate them more favorably; see figure 10.54

Fewer black Americans give the public schools in their communities an A or B than do white or Hispanic Americans.

Figure 10. Percent who would give an A or B to the public schools in their community, by race and ethnicity:



Source: Michael B. Henderson, "Education Next—Program on Education Policy and Governance—Survey 2017," 2017.

⁵⁴ Henderson, "Education Next—Survey 2017," 2017, http://educationnext.org/files/2017ednextpoll.pdf.

Compared with white parents, fewer non-white parents say African-American, Latino and other minority children receive an education equal to that of white children. Among parents of school-age children in the AP-NORC survey, 81 percent of white parents and only 58 percent of non-white parents believe African-American, Latino and other minority children get about the same quality of education as white children in their community; see figure 11.⁵⁵ Other surveys have also found African-American and Latino or Hispanic parents or family members are aware of racial inequalities in the quality of education and cite racial disparities in school funding as the cause.⁵⁶

White parents are more likely than non-white parents to say African-American, Latino and other minority children receive an education equal to that of white children.

Figure 11. Percent of parents who think African-American, Latino and other minority children get about the same education as white children, by race/ethnicity:



Source: AP-NORC Center for Public Affairs Research, "Education in the United States: Choice, Control, and Quality," 2017.

Public vs. Private School

• Parents tend to view private or parochial schools in their communities as better than public charter or public district schools. When asked to give a grade to the different types of schools in their communities, more parents award an A or B to private or parochial schools than to public charter or public district schools; see figure 12.⁵⁷ One must be cautious, however, in interpreting these findings, since research has also shown many Americans are unable to identify the differences between charter and other types of schools.⁵⁸

Parents rate local private schools more highly than local district schools.

Figure 12. Percent of parents who give an A or B to the following types of schools in their community:



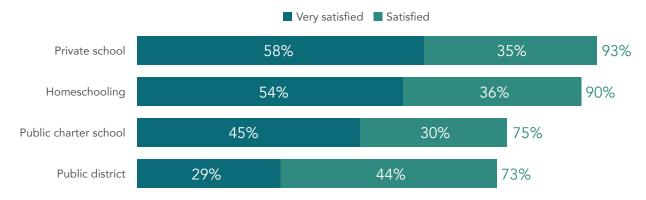
Source: DiPerna, Shaw and Catt, "2017 Schooling in America," 2017.

- 55 Associated Press-NORC Center for Public Affairs Research, "Education in the United States," 2017, http://www.apnorc.org/PDFs/Education/APNORC_Education%20in%20US.pdf.
- 56 Leadership Conference Education Fund, "New Education Majority: Attitudes and Aspirations of Parents and Families of Color" (Washington, DC: Leadership Conference Education Fund, April 2016), http://civilrightsdocs.info/pdf/education/new-education-majority/New-Education-Majority-whitepaper.pdf.
- 57 Paul DiPerna, Michael Shaw and Andrew D. Catt, "2017 Schooling in America: Public Opinion on K–12 Education, Parents Experiences, School Choice, and the Role of the Federal Government," Polling Paper No. 31 (Indianapolis, IN: EdChoice, November 2017), https://www.edchoice.org/wp-content/uploads/2017/11/2017-Schooling-In-America-by-Paul-DiPerna-Michael-Shaw-and-Andrew-D-Catt.pdf.
- 58 Public Agenda, "A Guide to Research: Charter Schools in Perspective" (New York, NY: Public Agenda, 2015), http://www.in-perspective.org/pages/a-guide-to-research.

• More private school than public school parents are satisfied with the schools their children attend. Given a choice, nearly four in ten public school parents would prefer private schools over public or charter schools. Ninety-three percent of current and former private school parents express satisfaction with their child's private school experience, while 75 percent of current and former charter school parents express satisfaction with their child's charter school experience and 73 percent of current and former public district school parents express satisfaction with their child's public school experience. Far fewer current and former public school parents, however, are very satisfied with their child's school experience than are current and former private school parents; see figure 13.⁵⁹ If provided with public funding to cover full tuition for a private or religious school, 39 percent of public school parents would send their child to a private or religious school. Only 21 percent of public school parents, however, indicate they would send their child to a private or religious school if funding covered only half of the school's tuition.⁶⁰

More private school parents are satisfied with their children's school experience than public school parents.

Figure 13. Percent of parents with a child currently or previously enrolled in a given type of school who say they are very satisfied or satisfied with their child's school experience, by school type:



Source: DiPerna, Shaw and Catt, "2017 Schooling in America," 2017.

⁵⁹ DiPerna, Shaw and Catt, "2017 Schooling in America," 2017, https://www.edchoice.org/wp-content/uploads/2017/11/2017-Schooling-In-America-by-Paul-DiPerna-Michael-Shaw-and-Andrew-D-Catt.pdf. Due to low sample sizes among parents who have enrolled children in charter schools or have homeschooled, findings from these groups must be interpreted with caution.

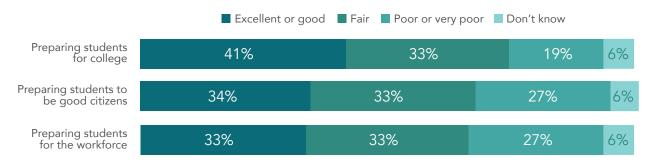
⁶⁰ PDK International, "49th Annual PDK Poll," 2017, http://pdkpoll.org/assets/downloads/PDKnational_poll_2017.pdf.

Citizenship, college readiness and workforce preparation

• Fewer than half of Americans believe their local public schools are doing a good job at preparing students for college, the workforce or to be good citizens. Only 33 percent of Americans think their local public schools are doing an excellent or good job at preparing students for the workforce, and only 34 percent think schools are doing a good job at preparing student to be good citizens; see figure 14.61

Few Americans believe their local public schools are doing an excellent job at preparing students for college, the workforce or to be good citizens.

Figure 14. Percent of Americans who indicate their local public schools are doing an excellent or good job, a fair job or a poor or very poor job, or they do not know, at each of the following:



Source: AP-NORC Center for Public Affairs Research, "Education in the United States: Choice, Control, and Quality," 2017.

Hispanics are more likely than whites and blacks to say public schools are doing very or extremely well at teaching students to be good citizens. Forty-four percent of Hispanics think schools are doing well at preparing students to be good citizens, while only 31 percent of whites and 27 percent of blacks feel this way.⁶²

• More parents believe local public schools are doing a good job at preparing students for college, while fewer say they are doing a good job at preparing students to be good citizens or for the workforce. Fifty-seven percent of parents indicate local schools are doing an excellent or good job at preparing students for college, 55 percent say they are preparing them to be good citizens and 45 percent say they are doing an excellent or good job at preparing them for the workforce.⁶³

⁶¹ Associated Press-NORC Center for Public Affairs Research, "Education in the United States," 2017, http://www.apnorc.org/PDFs/Education/APNORC_ Education%20in%20US.pdf.

⁶² PDK International, "48th Annual PDK Poll," 2016, https://www.heartland.org/_template-assets/documents/publications/PDKpollofpublicopinion2016.pdf

⁶³ Tompson, Benz and Agiesta, "Parents' Attitudes on the Quality of Education in the United States," August 2013, http://www.apnorc.org/PDFs/Parent%20Attitudes/AP_NORC_Parents%20Attitudes%20on%20the%20Quality%20of%20Education%20in%20the%20US_FINAL_2.pdf.

• Few private school parents, however, believe local public schools are doing a good job at preparing students to be good citizens, for the workforce or for college. Not surprisingly, parents with children in public schools are more likely than parents with children in private schools to indicate local public schools are doing a good or excellent job at preparing students for college, to be good citizens or for the workforce; see figure 15.64 The belief that public schools are not preparing students for the workforce, citizenship or college may factor into private school parents' decision to send their children to private schools—or it may be an outcome of that decision. Private school parents have less contact with public schools and may be less informed about them, or they may need to justify retroactively their choice to send their children to private schools.

Private school parents view public schools more negatively than public school parents do.

Figure 15. Percent of parents who say public schools are doing a good or excellent job at each of the following, by types of school in which their children are enrolled:

Parents with a child in public school Parents with a child in public school Parents with a child in private school Parents with a child in public school Parents with a child in public school Parents with a child in private school Parents with a child in private school Parents with a child in private school Parents with a child in public school Parents with a child in public school 61%

34%

Source: Tompson, Benz and Agiesta, "Parents' Attitudes on the Quality of Education in the United States," 2013.

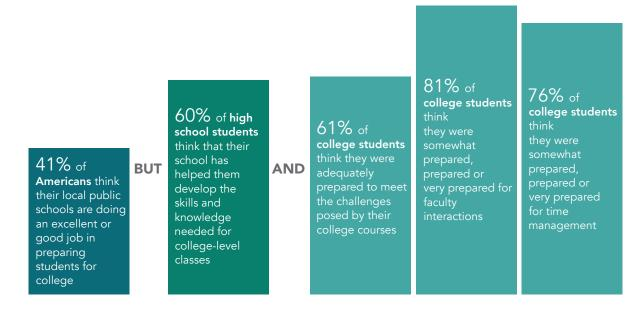
Parents with a

child in private school

• Although most Americans do not believe local public schools are doing a good job at preparing students for college, most college students indicate they felt at least somewhat prepared for college. Although only 41 percent of Americans say their local public schools are doing an excellent or good job at preparing students for college, 60 percent of high school students believe their school has helped them develop the skills and knowledge they will need for college-level classes, and 61 percent of college students say they were prepared to meet the challenges posed by their college courses. Moreover, 81 percent of college students say they were prepared to interact with faculty, and 76 percent say they were prepared for time management in college; see figure 16.65

Most Americans do not believe local public schools are doing a good job at preparing students for college, but high school and college students may feel differently.

Figure 16. Percent of Americans, high school students and college students who say the following:



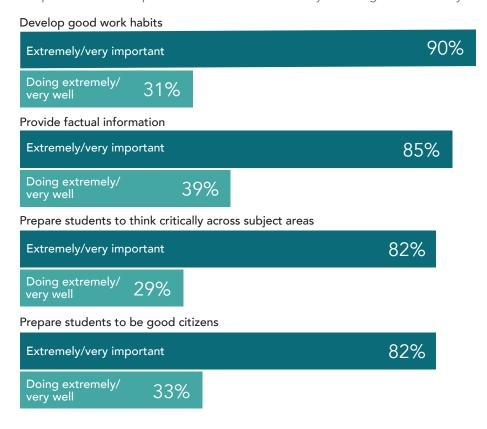
Source: AP-NORC Center for Public Affairs Research, "Education in the United States: Choice, Control, and Quality," 2017; YouthTruth, "Learning from Student Voice: College and Career Readiness," 2016; McGraw-Hill Education, "2017 Future Workforce Survey," 2017.

⁶⁵ Associated Press-NORC Center for Public Affairs Research, "Education in the United States," 2017, http://www.apnorc.org/PDFs/Education/APNORC_Education%20in%20uS.pdf; YouthTruth, "Learning from Student Voice," 2016, http://www.youthtruthsurvey.org/wp-content/uploads/2016/01/YouthTruth-Learning-From-Student-Voice-College-and-Career-Readiness-2016.pdf; McGraw-Hill Education, "2017 Future Workforce Survey: Key Findings and Data" (New York: McGraw-Hill Education, May 2017), https://www.mheducation.com/future-workforce.html#mkto.

• Even though most Americans think developing good work habits, accessing factual information and developing critical thinking skills are important, fewer believe schools are doing a good job at teaching these skills. Americans do not think schools are doing a good job at teaching the skills they believe are extremely or very important. For example, 82 percent of Americans think it is extremely or very important for local public schools to enhance critical thinking skills, but only 29 percent think the schools are doing extremely or very well at that; see figure 17.66

Most Americans value good work habits, factual information and critical thinking skills, but few think schools are doing a good job at teaching these skills.

Figure 17. Percent of Americans who indicate each of the following is extremely or very important for schools to do and percent who think public schools in their community are doing each extremely or very well:



Source: PDK International, "Why School? The 48th Annual PDK Poll of the Public's Attitudes Toward the Public Schools," 2016.

• Only about half of high school students think their schools have helped them understand their career options or how to get the career they want. Only 46 percent of high school students indicate their schools have helped them figure out which careers match their interests and abilities. Slightly more—49 percent—say their schools have helped them understand the steps they need to take to have the career they want.⁶⁷ Employers in focus groups indicated schools can and should expose students to multiple careers to help them choose one that is right for them. One employer even indicated that exposure to a career helped her child save money.

⁶⁶ PDK International, "48th Annual PDK Poll," 2016, https://www.heartland.org/_template-assets/documents/publications/PDKpollofpublicopinion2016.pdf.

⁶⁷ YouthTruth, "Learning from Student Voice," 2016, http://youthtruthsurvey.org/wp-content/uploads/2016/01/YouthTruth-Learning-From-Student-Voice-College-and-Career-Readiness-2016.pdf.

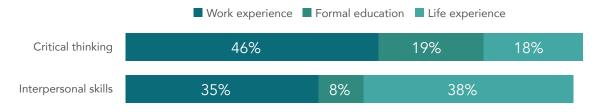
My son wanted to be a pharmacist, and he spent a weekend with one. Then he thought it was the most boring job in the world. So [exploring careers] gives them a chance to really see it before they make that mistake or go a year and decide to change their major. It saves either the parents or students another year of loans." — Employer in Greenville, South Carolina

Interpersonal

- Few Americans believe schools are doing a good job at preparing students to work in groups. Although 76 percent of Americans believe it is important for schools to prepare students to work in groups, only 35 percent believe they are doing an excellent or very good job at doing so.⁶⁸
- Parents who have children in the public school system are more likely to say local public schools are doing a good job at teaching interpersonal skills than those who do not have children in public school. Thirty-six percent of parents of a child in public school believe their local public schools are doing extremely or very well at enhancing critical thinking, and 43 percent believe they are doing extremely or very well at preparing students to work well in groups. In comparison, only 28 percent of Americans without a child in public school believe their local schools are doing extremely or very well at enhancing critical thinking, and only 33 percent believe they are doing extremely or very well at preparing students to work in groups.⁶⁹
- Few workers believe they learned their interpersonal skills through formal education. For example, among workers who say critical thinking is an important skill for their jobs, only 19 percent indicate they learned this skill through formal education. Far more indicate they learned their skills through work experience or life experience; see figure 18.70

Workers learn interpersonal skills through work and life experiences.

Figure 18. Among workers who said either critical thinking or interpersonal skills are important for their jobs, percent who say they learned the skill mainly through work experience, formal education or life experience:



Source: Pew Research Center, "State of American Jobs," 2016.

 $^{68 \}quad PDK \; International, "48th \; Annual \; PDK \; Poll," \; 2016, \; https://www.heartland.org/_template-assets/documents/publications/PDKpollofpublicopinion2016.pdf. \; and the support of the support of$

⁶⁹ Ibio

⁷⁰ Pew Research Center, "State of American Jobs," 2016, http://assets.pewresearch.org/wp-content/uploads/sites/3/2016/10/ST_2016.10.06_Future-of-Work_FINAL4.pdf.

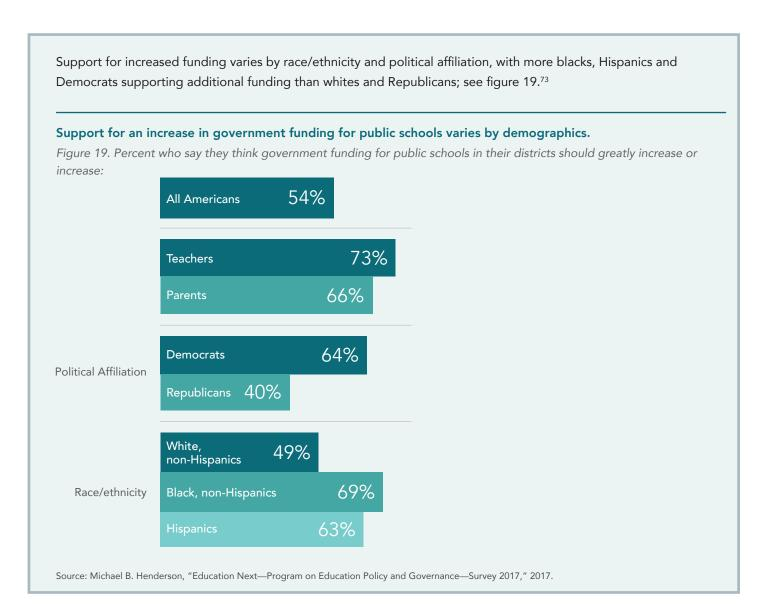
What are the challenges faced by public K–12 education today?

Americans consistently cite lack of funding as the biggest problem schools face. Employers in focus groups also indicated that lack of resources, insufficient support and outdated systems prevent teachers from being as effective as possible. They also criticized parents as too lenient and students as lazy.

- Funding is the most often cited problem schools face. When surveys have asked open-ended questions about the biggest problem facing schools in people's communities, lack of funding has consistently been the most frequently provided answer since 2002. In 2017, the second most frequently provided answer was concerns about standards and quality of education.⁷¹
- Support for increased government funding for public schools drops when people are informed of how much money schools spend per student. While 54 percent of Americans think government funding for public schools in their districts should increase, many underestimate how much money is currently spent per child. Once Americans are informed of the average expense per child, only 39 percent support an increase in government funding. Parents and teachers are more likely to say government funding for public schools in their districts should increase; see figure 19.72

⁷¹ PDK International, "49th Annual PDK Poll," 2017, http://pdkpoll.org/assets/downloads/PDKnational_poll_2017.pdf.

⁷² Henderson, "Education Next—Survey 2017," 2017, http://educationnext.org/files/2017ednextpoll.pdf.



• Employer focus group participants were aware of the differences in quality among schools around them and attributed them to funding. In all three focus groups, participants spoke about how schools in affluent neighborhoods are often of better quality, offer more classes and are in better physical condition than those in less affluent neighborhoods. They attributed most of these differences to differences in funding and often spoke of how they can affect children's development and sense of equity.

Not all schools get equal funding. We have some rural communities which don't have a lot of resources, or a lot of kids get stuck with no money coming from the states."

— Employer in Greenville, South Carolina

"You know what, if we don't start out a five-year-old feeling like they are equal with every other person in their age group, how the hell are they going to feel by the time they are 12?"

— Employer in Blue Ash, Ohio

• Employer focus groups and separate focus groups conducted with parents pointed to class size, insufficient support, an outdated system and other factors they believe prevent teachers from being as effective as possible. In our focus groups with employers, participants maintained that classes are bigger and teachers have to deal with more behavioral and safety issues than in years past. Employers also believed state and federal mandates force teachers to rush through material, regardless of whether students have mastered it or not.

In this day and age, teachers have a lot more on them. They have to worry about safety,

they have to watch for everything."

- Employer in Greenville, South Carolina

If teachers are spending 80 percent of their day handling behavior issues because most kids have no home training, the other kids who are there for learning can't learn. At the end of the day, teachers can't teach because they're classroom managing."

- Employer in Blue Ash, Ohio

In separate focus groups conducted by Hattaway Communications with parents, participants believed the education system itself was outdated and not structured to help students develop the skills they need in the world today. Parents and teachers in those groups also agreed teachers do not have enough resources or time for professional development and that class sizes are too large.⁷⁴

• Focus group participants firmly believed parents are too lenient and students are lazy. Throughout all three focus groups with employers, participants consistently expressed the opinion that young people are lazy, unmotivated and lacking a solid work ethic. They described parents as too lenient and blamed parents for failing to develop these values and skills in their children.

My personal belief is, I don't think the children are as motivated and have the ambition [that I had]. They don't seem to be as driven. That's just my feeling, but I don't know if that's true."

— Employer in Oakland, California

When a teacher says to the parent, 'I have a problem with Johnny because Johnny did this,' the parent says, 'Oh, not my Johnny.' I think teachers just get frustrated that it's never that kid. And that kid is every single kid."

— Employer in Blue Ash, Ohio

What roles should government and employers play in improving K-12 education?

When considering the responsibilities of various levels of government, most Americans believe state and local governments should have the largest role in deciding how to fix failing schools and setting educational standards, while the federal government should play the largest role in ensuring everyone has access to a high-quality education. Most parents with children between three and six years of age believe it is solely the parents' responsibility to teach their children social skills, but most parents believe they share with schools the responsibility to teach academic skills. Employers in focus groups suggested many ways they believe employers could help schools prepare students for the workforce, including through mentorships and internships. Public views on the roles of communities, though not a focus, of this report, bear further inquiry.

• Employers in focus groups recognized that no single entity is responsible for improving K-12 education.

Our focus group conversations with employers ranged widely, suggesting they recognized that no single entity on its own can make the changes the education system needs. Instead, participants felt that federal, state and local policymakers, schools and districts, teachers, parents, students and even employers had roles to play in creating change.

Governments' and schools' responsibilities

• Most Americans would rather see a failing school stay open than be forced to close, and nearly half favor local decision making about failing schools. A strong majority of Americans—84 percent—would rather keep a failing school open and try to improve it than have it close, compared to 14 percent who say a failing school should be forced to close and a new school allowed to be started from scratch.⁷⁵ Furthermore, 85 percent think the state or local government should have the largest role in deciding how to fix failing schools. Teachers and parents hold similar views; see figure 20.⁷⁶

Americans across the political spectrum—52 percent of conservatives and 52 percent of liberals—agree local districts should decide what to do with schools that have consistently low test scores.⁷⁷

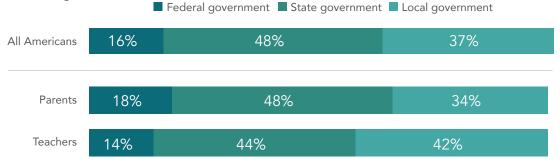
⁷⁵ PDK International, "49th Annual PDK Poll," 2017, http://pdkpoll.org/assets/downloads/PDKnational_poll_2017.pdf.

⁷⁶ Henderson, "Education Next—Survey 2017," 2017, http://educationnext.org/files/2017ednextpoll.pdf.

 $^{77 \}quad PDK \ International, "49th \ Annual \ PDK \ Poll," \ 2017, \ http://pdkpoll.org/assets/downloads/PDK \ national_poll_2017.pdf.$

Americans favor local decision making about how to fix failing schools.

Figure 20. Percent who believe the federal, state or local government should play the biggest role in deciding how to fix failing schools:

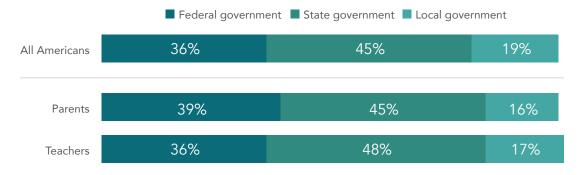


Source: Michael B. Henderson, "Education Next—Program on Education Policy and Governance—Survey 2017," 2017.

• Most Americans believe state and local governments should have the largest role in setting educational standards. Only 36 percent of Americans think the federal government should play the largest role in setting standards for what students should know, compared with 64 percent who think state or local government should play the largest role. Teachers and parents hold similar views; see figure 21.⁷⁸

Most Americans believe state and local governments should have a large role in setting educational standards.

Figure 21. Percent who believe the federal, state or local government should play the biggest role in setting educational standards:



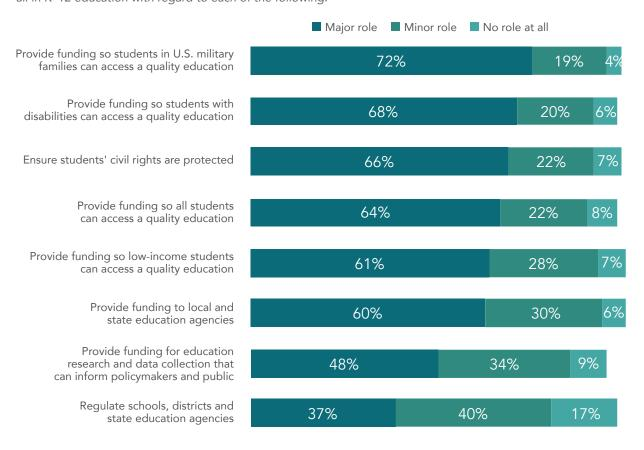
Source: Michael B. Henderson, "Education Next—Program on Education Policy and Governance—Survey 2017," 2017.

⁷⁸ Henderson, "Education Next—Survey 2017," 2017, http://educationnext.org/files/2017ednextpoll.pdf.

• Most Americans, however, think the federal government should play the largest role in ensuring everyone has access to a quality education. The majority of Americans believe the federal government should ensure access to a quality education for students from military families, students with disabilities and low-income students. Sixty-four percent believe the federal government should play a major role in providing funding so all students can have access to a quality education; see figure 22.⁷⁹

Americans think the federal government should play the largest role in ensuring everyone has access to a quality education.

Figure 22. Percent of Americans who say the federal government should play a major role, a minor role or no role at all in K–12 education with regard to each of the following:



Source: DiPerna, Shaw and Catt, "2017 Schooling in America," 2017.

⁷⁹ DiPerna, Shaw and Catt, "2017 Schooling in America," 2017, https://www.edchoice.org/wp-content/uploads/2017/11/2017-Schooling-In-America-by-Paul-DiPerna-Michael-Shaw-and-Andrew-D-Catt.pdf.

Parents' responsibilities

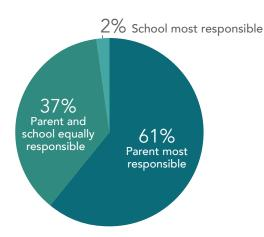
• Most parents of young children say it is mostly their responsibility to teach their children social skills. But when it comes to academic skills, they believe parents share responsibility with schools. Among parents of three- to six-year-olds, 61 percent say parents are most responsible for teaching children social skills, such as sharing and patience. Only 9 percent, however, say the parents themselves are most responsible for teaching children academic skills; see figure 23.81

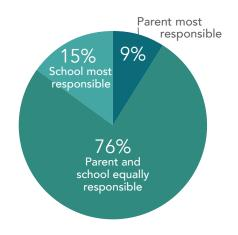
Most parents of young children say it is mostly their responsibility to teach their children social skills.

Figure 23. Percent of parents of three- to six-year-olds who indicate that parents, schools or both are primarily responsible for helping children learn social or academic skills:

Social skills, such as sharing, patience

Academic skills, such as reading, math





Just over half of black and Latino parents feel they have a lot of power to change schools. Fiftyfive percent of African-American parents and family members and 56 percent of Latino parents and family members believe parents have a lot of power to bring change to schools.⁸⁰

Source: Megan Silander et al., "What Parents Talk About When They Talk About Learning," 2018.

Lower-income and less educated parents see a smaller role for themselves in supporting their children's learning compared with higher-income and more educated parents. Among parents of three- to six-year-olds, 32 percent of lower-income parents say their children will learn everything they need to know in school, compared with only 7 percent of higher-income parents. Similarly, 39 percent of parents who have less than a high school education say their children will learn everything they need to know in school, compared with only 6 percent of parents with college degrees. 82

⁸⁰ Leadership Conference Education Fund, "New Education Majority," 2016, http://civilrightsdocs.info/pdf/education/new-education-majority/New-Education-Majority-whitepaper.pdf.

⁸¹ Megan Silander, Todd Grindal, Naomi Hupert, Elisa Garcia, Kea Anderson, Philip Vahey and Shelley Pasnik, "What Parents Talk About When They Talk About Learning: A National Survey About Young Children and Science" (New York and Menlo Park, CA: Education Development Center and SRI International, March 2018), https://www.sri.com/sites/default/files/publications/edc_sri_what_parents_talk_about.pdf.

⁸² Ibid

Employers' responsibilities

• Employers in focus groups offered multiple ways they believe employers could assist schools and help prepare students for the workforce. Ideas that emerged in the focus group discussions about how employers could engage more with their local schools included mentoring, job shadowing and internships, as well as working with students on projects. Employers believed it would be beneficial to expose students to many different careers or jobs to help them figure out what type of work they are interested in pursuing.

We could have a volunteer program once a month. We'll set the kids up in teams and let them pretty much see how it is to work on a daily basis. It gives them an opportunity to get hands-on experience and see what it's like to be in a workplace environment."

– Employer in Oakland, California

"Connecting with these corporations is an important thing, obviously—trying to get these companies to give money to these kids or vocational training. Have them sponsor trainings, classes, seminars or key notes at these schools." – Employer in Oakland, California

If the school had a student that would even think about doing something in my field, I'd be more than happy to give them the good, the bad and the ugly about it."

- Employer in Blue Ash, Ohio



IMPLICATIONS AND RECOMMENDATIONS

FOR COMMUNICATIONS, RESEARCH AND ENGAGEMENT

Implications and recommendations for future research

- Explore differences in stakeholders' views on college readiness and career readiness. Our review of the survey research suggests opinions differ on what college readiness and career readiness mean. Most managers, for example, do not feel college graduates are career-ready, and in focus groups we heard that employers have difficulties finding employees with the necessary skills. Meanwhile, many college and high school students feel college-ready, vet many college students need developmental education. These stakeholders may not be seeing eye to eye on what college readiness and career readiness mean. Research should, therefore, explore the perspectives of multiple stakeholders—high school students, teachers and counselors; college students, administrators and advisers; policymakers and employers—on what it means to be ready for college and work, who is responsible for college readiness and career readiness and how well those entities are fulfilling their responsibilities. Understanding these stakeholders' narratives about college readiness and career readiness can pinpoint differences of opinion, identify opportunities for engagement and highlight consensus to help more people succeed in higher education and the workforce.
- Give voice to a diverse range of perspectives of high school students and recent graduates—including low-income students and students of color—on the quality of schools and their experiences in K-12 education. Few publicly communicated surveys give voice to the perspectives of high school students. Therefore, it would be beneficial to hear directly from current students in order to share their perspectives on the quality of and their experiences in K-12 education. Since achievement gaps persist for low-income students and students of color, giving voice to those students' experiences can ensure their views are included in conversations about where K-12 education falls short and how it can improve. Lines of inquiry could include what they believe the purpose of K-12 education is or should be; what they are learning or think they should learn in school; what college readiness and

- career readiness mean to them; what they see as the strengths and weaknesses of their educational experience; or how they think K–12 education can improve. To our knowledge, no surveys have compared the perspectives of current high school students with those of recent graduates—including graduates who have enrolled directly in college and those who have newly entered the workforce—to identify differences in their opinions. While surveying students is logistically challenging, putting the voices of current students and recent graduates at the center of the conversation about K–12 education could reorient narratives about school improvement, success and the students themselves.
- Learn from teachers and administrators how to integrate communication skills into curriculum. Although technical skills, STEM and soft skills are important to employers, the necessity of communication should not be underestimated. Employers in focus groups spoke of struggling to find employees with basic communication skills. Other research has found that nearly half of managers believe college graduates lack writing proficiency and public speaking skills. Recent years have brought an emphasis on the technical skills and STEM in K-12 education. STEM education and technical skills need not come at the expense of other priorities. Future research can explore teachers' and administrators' views on the importance of communication skills, and how they believe these skills can be embedded within the curriculum.

- Investigate how employers see their roles in education and find ways to support those who want to get more involved. Researchers have used surveys and other methods to understand the skills employers seek in employees, the challenges they experience in finding those skills and employers' perspectives on the workforce. But public opinion research has not yet explored employers' perspectives on their roles in K-12 education. Employers in our focus groups briefly described a variety of ways in which they have gotten involved in the K-12 system or want to be more involved. But additional surveys or focus group research can dive deeper and provide a more robust picture of how employers are already involved in K-12 education, the challenges they face in getting more involved and the impacts they are having. At the programmatic level, connecting employers with one another and with schools can be a step toward more effective partnerships among employers, as well as between employers and schools.
- Gain a better understanding of different stakeholders' perspectives on the purposes of education, career readiness and vocational pathways in high school. In focus groups, employers often said college is not for everyone and some students should be prepared to enter the workforce directly. Some employers favored schools' offering distinct pathways for students looking to go to college and those looking to enter the workforce. It would be worthwhile to investigate how widespread this view is among employers and whether it is shared by other stakeholders, such as high school students, teachers and counselors; college students, administrators and advisers; and policymakers. Lines of inquiry could include the following: Do perspectives vary across demographics, regions and industries on the purposes of K–12? Have stakeholders considered the implications of a two-tiered system for equity and socioeconomic mobility? If there are two distinct pathways in high school—college-bound and vocational—how would those pathways' curricula and pedagogy differ? How would it be determined which students should enter each pathway? How would employers view graduates from vocational programs in comparison with those who hold college degrees? Do people believe less jobs should require college degrees?

Implications and recommendations for employers, teachers and other stakeholders

- Explore different ways to promote the development Weigh a variety of approaches to helping high of interpersonal skills in K-12 education. Public opinion surveys and our focus groups show that many stakeholders prioritize the development of interpersonal skills as a goal of K-12 education. While the Common Core is designed to help students develop some interpersonal skills, such as critical thinking, it is worth investigating what else can be done. Many focus group participants indicated interpersonal skills should be developed at a young age, and that parents, extracurricular activities and academic coursework can all help students develop these skills. Exploring a range of ways to develop interpersonal skills—including leveraging local employers, community members and parents—can benefit all students.
- school students learn about careers and career paths. Surveys of students have found they often graduate without knowing their career paths. In focus groups, employers stated it would be helpful for students to be exposed to many careers so they understand their options. Schools, employers and other institutions in communities could explore a variety of ways to provide students with meaningful opportunities to explore careers and experience workplaces firsthand. These could include allowing students to shadow or intern at local businesses or bringing employers into schools to speak about their professions. Schools and employers that want to do more to help students learn about careers could be connected with each other to share best practices and resources.

- Identify effective approaches to integrating technical skills or career-readiness training into K-12 education. Surveys of a variety of stakeholders and our focus groups with employers indicate strong support for providing more technical skills and career-readiness training as part of K-12 education. However, this type of training can take many different forms, including dedicated courses or integration of technical skills or career-readiness training into academic courses or assignments. It would, therefore, be beneficial to hear directly from students, teachers, administrators and employers to identify effective formats and content for integrating such skills and training into K-12 education. Employers in our focus groups placed a premium on qualities such as common sense, accountability and teachability. These may not fall under the traditional rubric of career readiness, so it would be particularly beneficial to know what employers think career-readiness training should encompass.
- Consider holding community events or convene gatherings that bring together teachers, administrators, parents and local employers. Americans believe many entities within the community are responsible for helping improve public K-12 education. Consider ways to bring together parents, local employers and community organizations with teachers, school administrators and students so they can all work together to address schools' and students' needs. These events can provide space for educators to identify ways in which they believe stakeholders from outside the K-12 system can be most helpful, while those stakeholders can take stock of current opportunities to engage with local schools and consider what they bring to the table and how they want to get more involved.

Implications and recommendations for communication

- Do not overlook employers' views that parents are too lenient and students are lazy. The negative views about parents and students that were heard from employers in our focus groups may be easy to dismiss as uninformed and irrelevant. Yet these narratives may be barriers to getting employers more involved in mentoring students, hiring young workers and supporting their local schools. Identifying ways to counter these narratives and to bridge gaps between employers and young people can help both students and employers succeed.
- Help educators, administrators, policymakers and other leaders understand that education is more than academic success and college preparation.
 Most federal and state policies focus on academic success and college preparation. Many Americans feel, however, that public education should be about more than academics. Many believe the public schools should offer career training, help develop interpersonal skills and prepare students to be good citizens. Amplifying Americans' voices regarding the purpose and future of public education can help ensure policymaking and implementation are aligned with public concerns, beliefs and values.

BIBLIOGRAPHY

Associated-Press–NORC Center for Public Affairs Research. "Education in the United States: Choice, Control, and Quality." Issue brief. Chicago: Associated Press–NORC Center for Public Affairs Research, May 2017. http://www.apnorc.org/PDFs/Education/APNORC_Education%20in%20US.pdf.

Berger, Guy. "Data Reveals the Most In-Demand Soft Skills Among Candidates." *LinkedInTalent Blog*, August 30, 2016. https://business.linkedin.com/talent-solutions/blog/trends-and-research/2016/most-indemand-soft-skills.

Burning Glass Technologies. "The Human Factor: The Hard Time Employers Have Finding Soft Skills." Boston, MA: Burning Glass Technologies, November 2015. https://www.burning-glass.com/wp-content/uploads/Human_Factor_Baseline_Skills_FINAL.pdf.

Committee for Economic Development of the Conference Board. "What Are Essential Competencies on the Job?" Arlington, VA: Committee for Economic Development of the Conference Board, 2015. https://www.insidehighered.com/sites/default/server_files/files/151007%20CED%20Survey%20Results%203.pdf.

DiPerna, Paul, Michael Shaw and Andrew D. Catt. "2017 Schooling in America: Public Opinion on K–12 Education, Parent Experiences, School Choice, and the Role of the Federal Government." Polling Paper No. 31. Indianapolis, IN: EdChoice, November 2017. https://www.edchoice.org/wp-content/uploads/2017/11/2017-Schooling-In-America-by-Paul-DiPerna-Michael-Shaw-and-Andrew-D-Catt.pdf.

Education Week. "Map: Tracking the Common Core State Standards." September 18, 2017. https://www.edweek.org/ew/section/multimedia/map-states-academic-standards-common-core-or.html.

Gary, Kevin, and Andrea Koncz, "The Key Attributes Employers Seek on Students' Resumes." Bethlehem, PA: National Association of Colleges and Employers, November 30, 2017. https://www.naceweb.org/about-us/press/2017/the-key-attributes-employers-seek-on-students-resumes.

Hattaway Communications. "Deeper Learning Audience Research Insights." Washington, DC: Hattaway Communications, 2017. https://hewlett.org/wp-content/uploads/2018/07/Deeper_Learning_Audience_Research_Insights.pdf.

Henderson, Michael B. "Education Next—Program on Education Policy and Governance—Survey 2017." Cambridge, MA: Education Next, 2017. http://educationnext.org/files/2017ednextpoll.pdf.

Leadership Conference Education Fund. "New Education Majority: Attitudes and Aspirations of Parents and Families of Color." Washington, DC: Leadership Conference Education Fund, April 2016. http://civilrightsdocs.info/pdf/education/new-education-majority/New-Education-Majority-whitepaper.pdf.

McGraw-Hill Education. "2017 Future Workforce Survey: Key Findings and Data." New York, NY: McGraw-Hill Education, May 2017. https://www.mheducation.com/future-workforce.html#mkto.

Morgan, Ivy, and Ary Amerikander. "Funding Gaps: An Analysis of School Funding Equity Across the U.S. and Within Each State." Washington, DC: The Education Trust, February 2018. https://lk9gl1yevnfp2lpq1dhrqe17-wpengine.netdna-ssl.com/wp-content/uploads/2014/09/FundingGapReport_2018_FINAL.pdf.

National Center for Education Statistics. "Public High School Graduation Rates." Washington, DC: U.S. Department of Education, May 2018. https://nces.ed.gov/programs/coe/indicator_coi.asp.

Newport, Frank. "Americans' Confidence in Institutions Edges Up." Washington, DC: Gallup, June 26, 2017. http://news.gallup.com/poll/212840/americans-confidence-institutions-edges.aspx.

PayScale. "Leveling Up: How to Win in the Skills Economy." Seattle, WA: PayScale, 2016. https://www.payscale.com/data-packages/job-skills.

PDK International. "The 49th Annual PDK Poll of the Public's Attitudes Toward the Public Schools." Arlington, VA: PDK International, 2017. http://pdkpoll.org/assets/downloads/PDKnational_poll_2017.pdf.

PDK International. "Why School? The 48th Annual PDK Poll of the Public's Attitudes Toward the Public Schools." Bloomington, IN: PDK International, 2016. https://www.heartland.org/_template-assets/documents/publications/PDKpollofpublicopinion2016.pdf.

Pew Research Center. "The State of American Jobs: How the Shifting Economic Landscape Is Reshaping Work and Society and Affecting the Way People Think About the Skills and Training They Need to Get Ahead." Washington, DC: Pew Research Center, October 6, 2016. http://assets.pewresearch.org/wp-content/uploads/sites/3/2016/10/ST_2016.10.06_Future-of-Work_FINAL4.pdf.

Pew Research Center. "Survey Questionnaire and Topline: 2017 STEM Survey Questionnaire." Washington, DC: Pew Research Center, 2017. http://assets.pewresearch.org/wp-content/uploads/sites/3/2018/01/08155828/PS_2018.01.09_STEM_TOPLINE.pdf.

Public Agenda. "A Guide to Research: Charter Schools in Perspective." New York, NY: Public Agenda, 2015. http://www.in-perspective.org/pages/a-guide-to-research.

Silander, Megan, Todd Grindal, Naomi Hupert, Elisa Garcia, Kea Anderson, Philip Vahey and Shelley Pasnik. "What Parents Talk About When They Talk About Learning: A National Survey About Young Children and Science." New York, NY, and Menlo Park, CA: Education Development Center and SRI International, March 2018. https://www.sri.com/sites/default/files/publications/edc_sri_what_parents_talk_about.pdf.

Tompson, Trevor, Jennifer Benz and Jennifer Agiesta. "Parents' Attitudes on the Quality of Education in the United States." Chicago, IL: Associated Press–NORC Center for Public Affairs Research, August 2013. http://www.apnorc.org/PDFs/Parent%20Attitudes/AP_NORC_Parents%20Attitudes%20on%20the%20Quality%20of%20Education%20 in%20the%20US_FINAL_2.pdf.

- U.S. Bureau of Labor Statistics. "College Enrollment and Work Activity of Recent High School and College Graduates Summary." Economic News Release. Washington, DC: U.S. Department of Labor, April 26, 2018. https://www.bls.gov/news.release/hsgec.nr0.htm.
- U.S. Department of Education. "Every Student Succeeds Act (ESSA)." Washington, DC: U.S. Department of Education, 2017. https://www.ed.gov/ESSA.
- U.S. Department of Education. "Race to the Top Program Executive Summary." Washington, DC: U.S. Department of Education, November 2009. https://www2.ed.gov/programs/racetothetop/executive-summary.pdf.

West, Martin R., Michael B. Henderson, Paul E. Peterson and Samuel Barrows. "The 2017 *EdNext* Poll on School Reform: Public Thinking on School Choice, Common Core, Higher Ed, and More." *Education Next* 18, no. 1 (Winter 2018): 32–52. http://educationnext.org/files/ednext_xviii_1_poll.pdf.

YouthTruth. "Learning from Student Voice: College and Career Readiness." San Francisco, CA: YouthTruth, 2016. http://www.youthtruthsurvey.org/wp-content/uploads/2016/01/YouthTruth-Learning-From-Student-Voice-College-and-Career-Readiness-2016.pdf.



About Public Agenda

Public Agenda helps build a democracy that works for everyone. By elevating a diversity of voices, forging common ground and improving dialogue and collaboration among leaders and communities, Public Agenda fuels progress on critical issues, including education, health care and community engagement. Founded in 1975, Public Agenda is a nonpartisan, nonprofit organization based in New York City.

Find Public Agenda online at Public Agenda.org, on Facebook at facebook.com/Public Agenda and on Twitter at @Public Agenda.



About the William and Flora Hewlett Foundation

The William and Flora Hewlett Foundation is a nonpartisan, private charitable foundation that advances ideas and supports institutions to promote a better world. For more than 50 years, we have supported efforts to advance education for all, preserve the environment, improve lives and livelihoods in developing countries, promote the health and economic well-being of women, and support vibrant performing arts. The Education Program makes grants to help schools deliver a high quality education that empowers and equips students to meet their own standards of success.